PRIME CBD RESTAURANT & RETAIL OPPORTUNITIES

US BANCORP TOWER IN PORTLAND, OREGON



FUTURE RESTAURANT OPPORTUNITY W/OUTDOOR SEATING (OAK ST BETWEEN 5TH & 6TH AVE)

LOCATION SW 5th Avenue & Oak in Portland's US Bancorp Tower **AVAILABLE SPACE** 3,249 SF-4,747 SF restaurant space adjacent to SW Oak Street entry (currently Geranium Lake - do not disturb, tenant relocating) with large outdoor seating area. • Up to 5,034 SF (divisible to +/- 1,000 SF) ground floor retail fronting SW 5th Avenue (near Oak) ideal for service retail, restaurant/food service, medical or wellness. 1,224 SF 2nd generation restaurant space (no venting/hood) **RENTAL RATE** Call for details COMMENTS Prime opportunity for full service restaurant/bar with direct access from SW Oak Street and building interior (adjacent to Oak Street building entry & Starbucks). Expansive outdoor patio space for exclusive use of restaurant. · Ideal opportunity for food and service operators seeking prime daytime business! Retail ground floor was recently completely remodeled to include new interior storefronts and signage. · Co-tenants include Starbucks, Subway, US Bank, Geranium Lake Flowers, Rabbit's Café, & Nuvrei, among others. • Portland City Grill is on the 30th floor of the 42-story skyscraper, the tallest building in Oregon. · Ideally located between MAX Light Rail Lines, major bus routes, and W Burnside St. **BUII DING** 3,500 employees (excluding visitors) within the US Bancorp Tower, aka Big Pink. **TRAFFIC COUNT** W Burnside @ SW 6th Ave - 28,415 ADT (16) 1 MILE 3 MILE 5 MILE DEMOGRAPHICS Estimated Population 2018 40,119 187,436 432,694 Population Forecast 2023 42.657 200.256 461.207 Average HH Income \$76,904 \$106,404 \$106.043 Employees 118,629 269,469 358,262

Source: Regis - SitesUSA (2018)



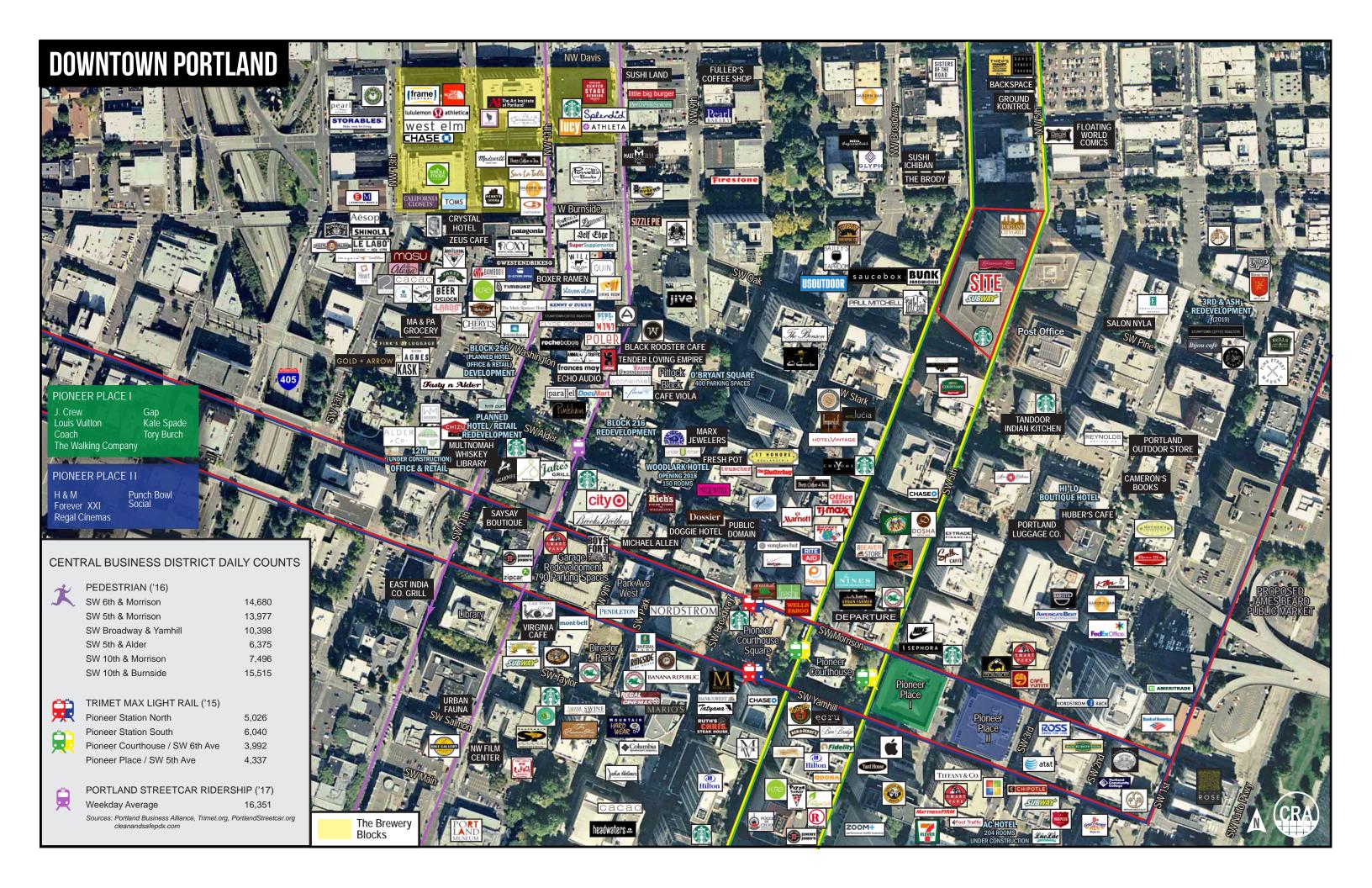
KATHLEEN HEALY | kathleen@cra-nw.com ASHLEY HEICHELBECH | ashley@cra-nw.com 503.274.0211

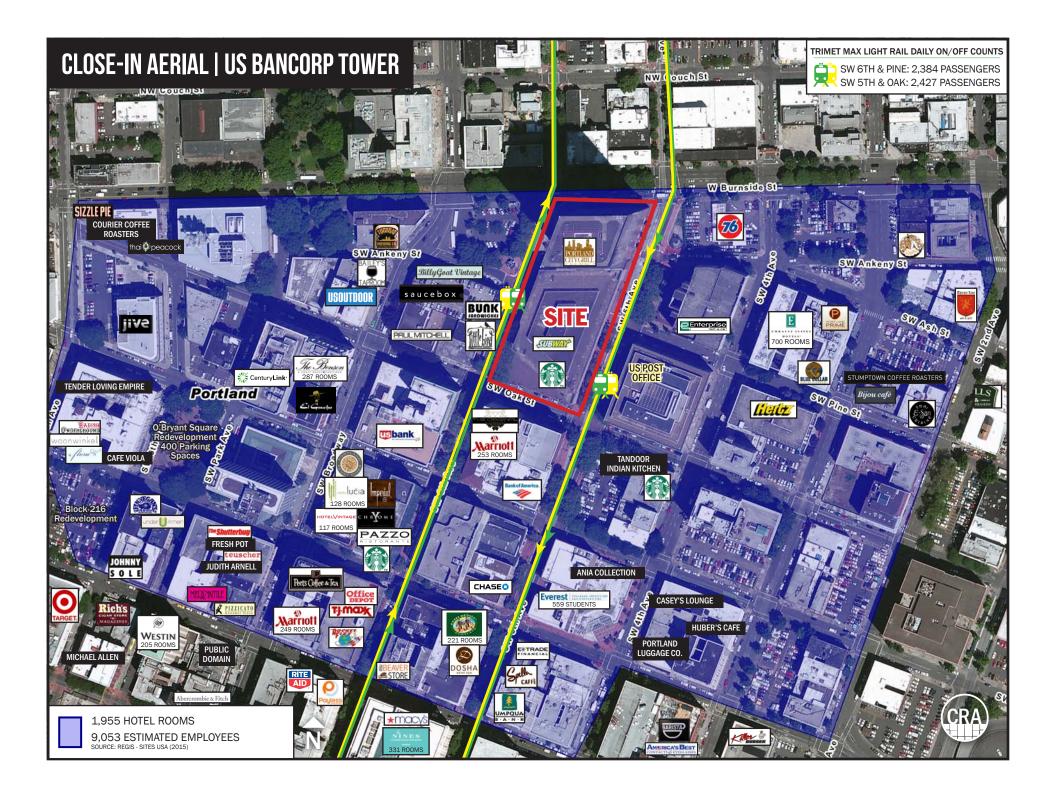
733 SW Second Avenue, Suite 200



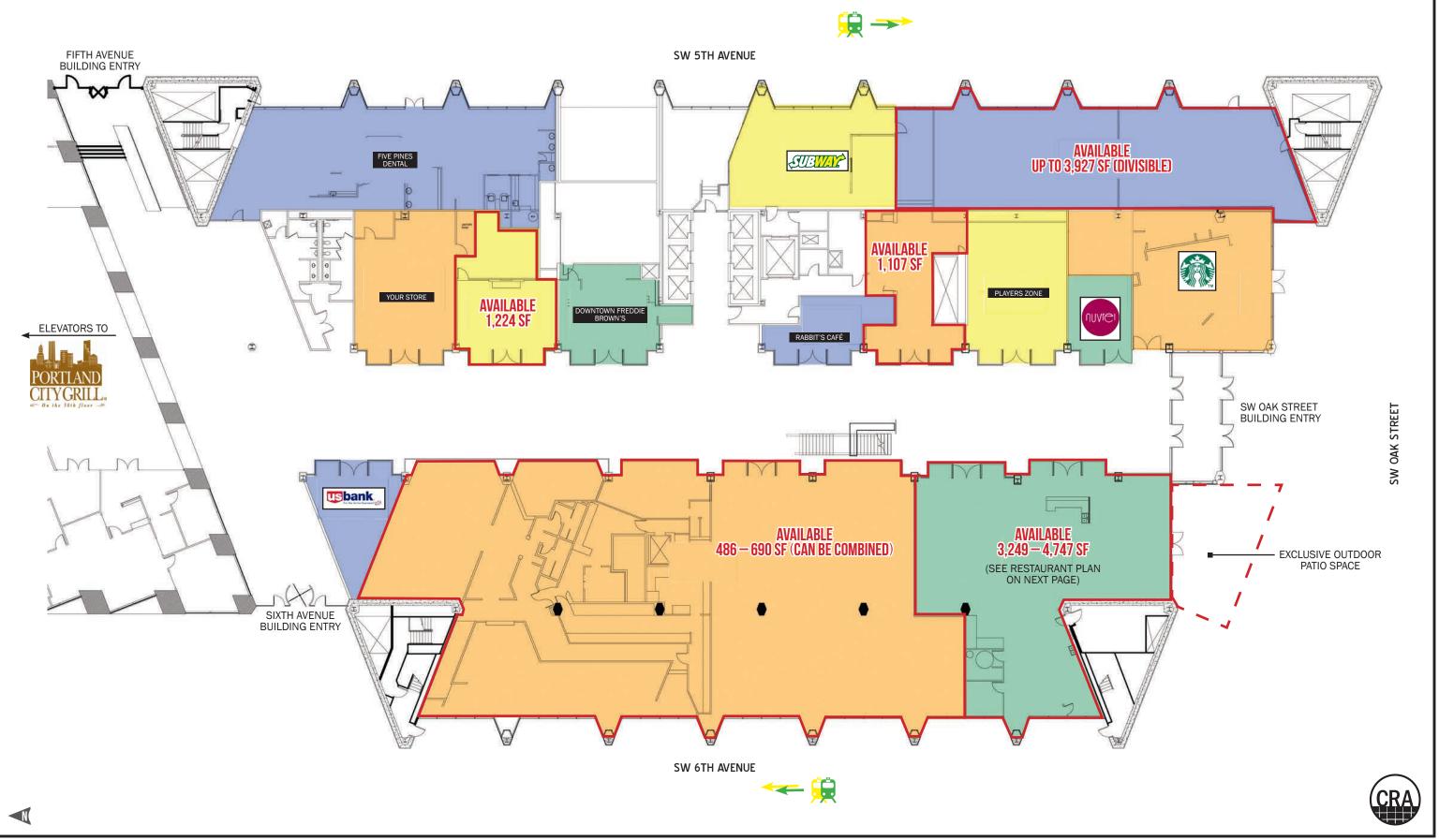
THE INFORMATION HEREIN HAS BEEN OBTAINED FROM SOURCES WE DEEM RELIABLE. WE DO NOT, HOWEVER, GUARANTEE ITS ACCURACY. ALL INFORMATION SHOULD BE VERIFIED PRIOR TO PURCHASE/LEASING. VIEW THE REAL ESTATE AGENCY PAMPHLET BY VISITING OUR WEBSITE, WWW.CRA-NW.COM/REAL-ESTATE-AGENCY-PAMPHLET/. CRA PRINTS WITH 30% POST-CONSUMER, RECYCLED-CONTENT MATERIAL

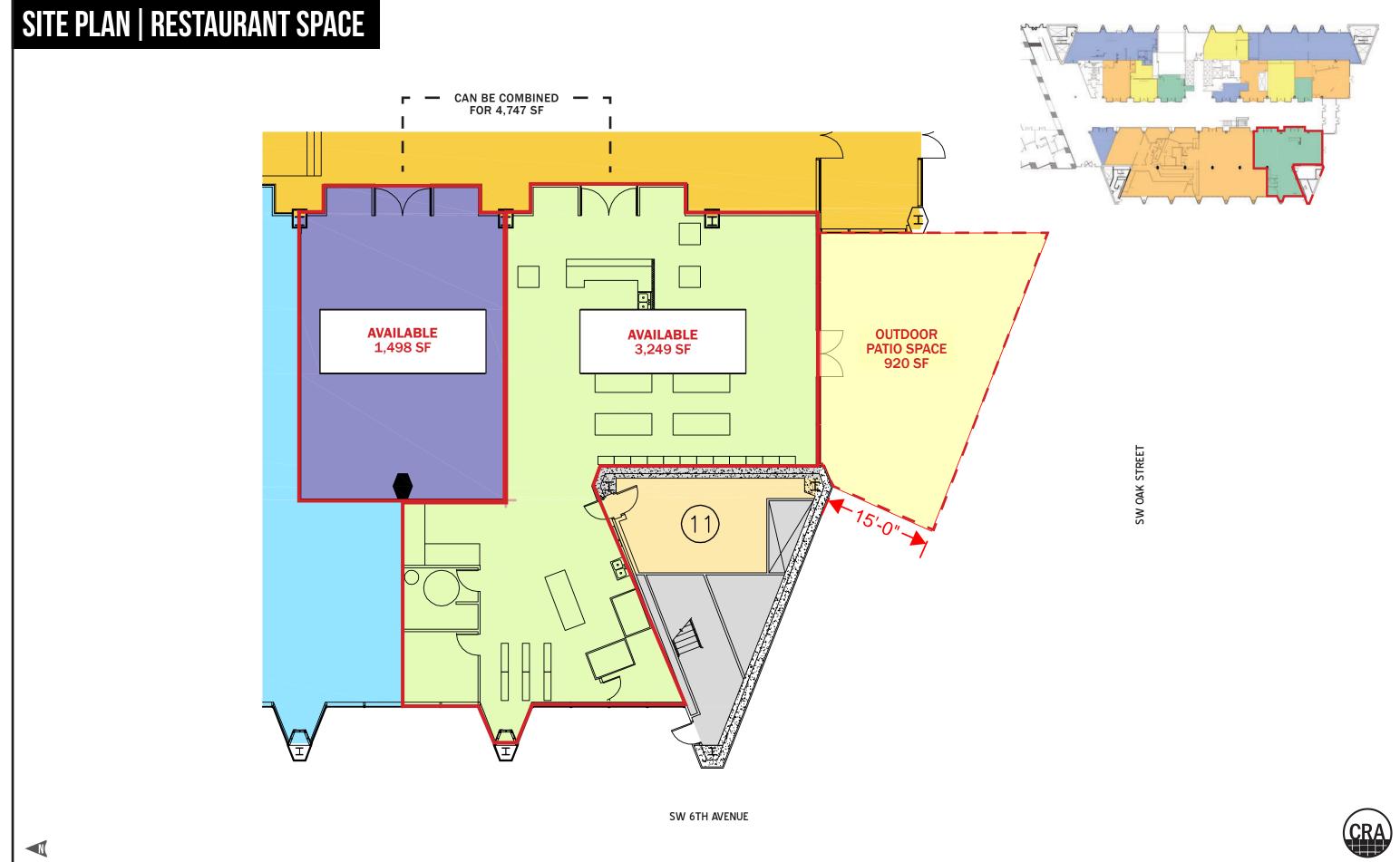


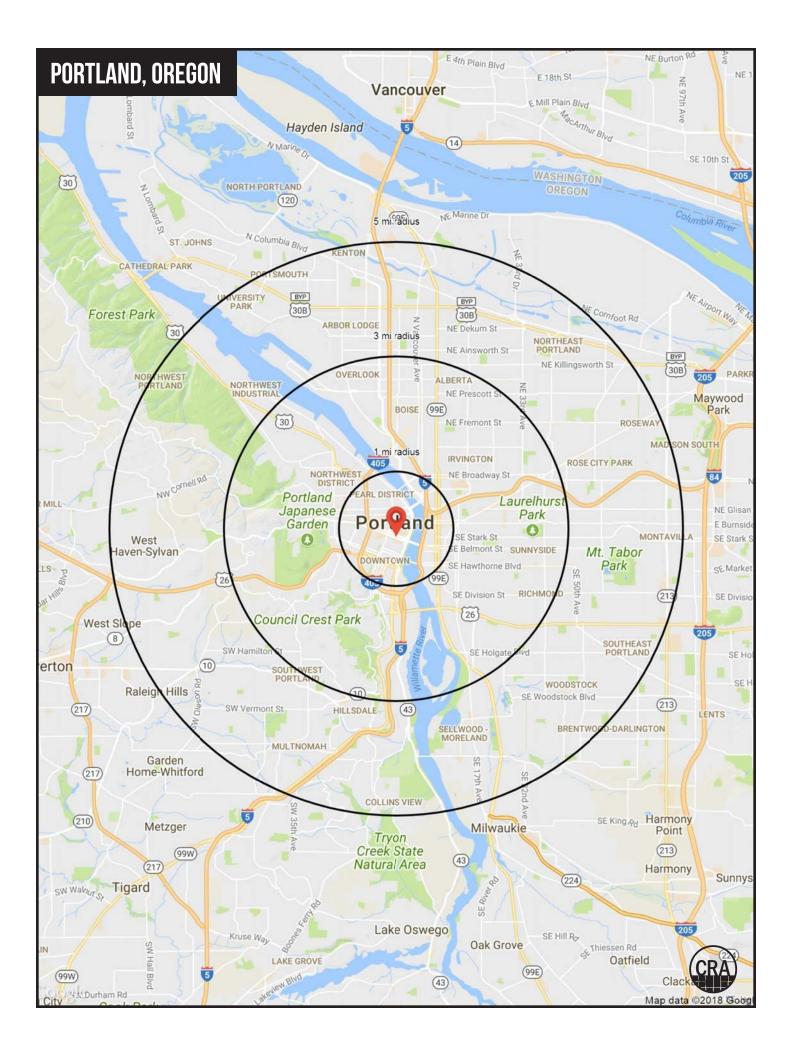




SITE PLAN | US BANCORP TOWER







FULL PROFILE

2000-2010 Census, 2018 Estimates with 2023 Projections

Calculated using Weighted Block Centroid from Block Groups



Lat/Lon: 45.5215/-122.6761

LavLu	n: 45.5215/-122.6761			RF1
US B	ancorp Tower	1 mi radius	3 mi radius	5 mi radius
Portla	and, OR 97204			
	2018 Estimated Population	40,119	187,436	432,694
POPULATION	2023 Projected Population	42,657	200,256	461,207
	2010 Census Population	32,520	158,565	385,278
	2000 Census Population	22,434	141,385	359,168
<u>2</u>	Projected Annual Growth 2018 to 2023	1.3%	1.4%	1.3%
	Historical Annual Growth 2000 to 2018	4.4%	1.8%	432,694 461,207 385,278 359,168 1.3% 1.1% 197,746 210,025 176,601 160,886 1.2% 1.3% 9,8% 8.1% 15.9% 28.2% 19,0% 14.3% 4.7% 37.5 49,7% 50,3% 42,4% 38,3% 16,0% 3,4%
S	2018 Estimated Households	24,927	95,487	197,746
HOUSEHOLDS	2023 Projected Households	26,516	101,446	210,025
EHO	2010 Census Households	19,963	80,502	176,601
ISI	2000 Census Households	14,344	70,684	160,886
Ю	Projected Annual Growth 2018 to 2023	1.3%	1.2%	1.2%
	Historical Annual Growth 2000 to 2018	4.1%	1.9%	1.3%
	2018 Est. Population Under 10 Years	4.3%	8.7%	9.8%
	2018 Est. Population 10 to 19 Years	5.9%	6.9%	8.1%
	2018 Est. Population 20 to 29 Years	26.7%	19.2%	15.9%
AGE	2018 Est. Population 30 to 44 Years	28.5%	29.4%	28.2%
₹	2018 Est. Population 45 to 59 Years	17.6%	18.0%	19.0%
	2018 Est. Population 60 to 74 Years	13.5%	13.8%	14.3%
	2018 Est. Population 75 Years or Over	3.5%	4.0%	4.7%
	2018 Est. Median Age	35.4	36.7	37.5
S	2018 Est. Male Population	55.6%	50.8%	49.7%
MARITAL STATUS & GENDER	2018 Est. Female Population	44.4%	49.2%	50.3%
ND ST	2018 Est. Never Married	57.8%	48.0%	42.4%
<u>E</u> E	2018 Est. Now Married	19.8%	33.3%	38.3%
RIT &	2018 Est. Separated or Divorced	19.9%	15.8%	16.0%
MA	2018 Est. Widowed	2.4%	2.8%	3.4%
	2018 Est. HH Income \$200,000 or More	8.9%	13.8%	12.0%
	2018 Est. HH Income \$150,000 to \$199,999	5.5%	8.0%	
	2018 Est. HH Income \$100,000 to \$149,999	13.1%	15.2%	16.8% 12.4%
	2018 Est. HH Income \$75,000 to \$99,999	9.7%	11.6%	12.4%
ш	2018 Est. HH Income \$50,000 to \$74,999	13.4%	14.0%	15.9%
ĕ	2018 Est. HH Income \$35,000 to \$49,999	10.8%	10.2%	10.5%
INCOME	2018 Est. HH Income \$25,000 to \$34,999	8.9%	7.8%	7.4%
=	2018 Est. HH Income \$15,000 to \$24,999	9.4%	7.5%	7.0%
	2018 Est. HH Income Under \$15,000	20.5%	12.0%	9.8%
	2018 Est. Average Household Income	\$76,904	\$106,404	\$106,043
	2018 Est. Median Household Income	\$56,568	\$79,085	\$80,055
	2018 Est. Per Capita Income	\$49,346	\$54,647	\$48,796
	2018 Est. Total Businesses	9,715	23,544	33,513
	2018 Est. Total Employees	118,629	269,469	358,262

FULL PROFILE

2000-2010 Census, 2018 Estimates with 2023 Projections

Calculated using Weighted Block Centroid from Block Groups



RF1

Lat/Lon: 45.5215/-122.6761

JS B	ancorp Tower				
Portland, OR 97204					
	2018 Est. White	78.1%	80.5%	79.1%	
RACE	2018 Est. Black	6.1%	6.4%	6.2%	
	2018 Est. Asian or Pacific Islander	7.7%	5.3%	6.4%	
	2018 Est. American Indian or Alaska Native	1.1%	0.8%	0.8%	
	2018 Est. Other Races	7.1%	7.0%	7.6%	
<u>ں</u>	2018 Est. Hispanic Population	2,842	13,413	32,171	
HISPANIC	2018 Est. Hispanic Population	7.1%	7.2%	7.4%	
ISP	2023 Proj. Hispanic Population	7.7%	7.9%	8.2%	
I	2010 Hispanic Population	5.8%	5.5%	6.5%	
	2018 Est. Adult Population (25 Years or Over)	31,324	145,155	328,786	
er)	2018 Est. Elementary (Grade Level 0 to 8)	1.6%	1.3%	1.8%	
EDUCATION ults 25 or Older)	2018 Est. Some High School (Grade Level 9 to 11)	2.9%	2.2%	2.6%	
ΡP	2018 Est. High School Graduate	9.3%	8.4%	10.9%	
Adults 25	2018 Est. Some College	20.4%	17.5%	19.3%	
망륋	2018 Est. Associate Degree Only	6.1%	5.6%	6.4%	
P	2018 Est. Bachelor Degree Only	34.6%	36.0%	33.8%	
-	2018 Est. Graduate Degree	25.2%	29.0%	25.2%	
G	2018 Est. Total Housing Units	26,399	99,163	204,031	
SIN	2018 Est. Owner-Occupied	14.0%	35.0%	47.9%	
ONISNOH	2018 Est. Renter-Occupied	80.5%	61.3%	49.0%	
	2018 Est. Vacant Housing	5.6%	3.7%	3.1%	
HOMES BUILT BY YEAR	2010 Homes Built 2005 or later	2.7%	2.8%	2.1%	
	2010 Homes Built 2000 to 2004	26.1%	13.1%	10.3%	
	2010 Homes Built 1990 to 1999	15.1%	9.0%	8.2%	
5	2010 Homes Built 1980 to 1989	8.9%	6.0%	6.1%	
BUI	2010 Homes Built 1970 to 1979	11.1%	11.7%	12.6%	
ŝ	2010 Homes Built 1960 to 1969	8.6%	8.8%	8.9%	
HOME	2010 Homes Built 1950 to 1959	7.3%	8.6%	11.5%	
	2010 Homes Built Before 1949	36.9%	52.8%	48.7%	
	2010 Home Value \$1,000,000 or More	4.1%	4.4%	2.5%	
	2010 Home Value \$500,000 to \$999,999	34.5%	46.8%	33.5%	
	2010 Home Value \$400,000 to \$499,999	17.2%	20.0%	20.9%	
S	2010 Home Value \$300,000 to \$399,999	28.9%	20.1%	25.0%	
UE.	2010 Home Value \$200,000 to \$299,999	17.3%	11.0%	18.3%	
HOME VALUES	2010 Home Value \$150,000 to \$199,999	2.6%	1.6%	2.6%	
	2010 Home Value \$100,000 to \$149,999	1.1%	0.6%	0.9%	
	2010 Home Value \$50,000 to \$99,999	0.2%	0.3%	0.4%	
	2010 Home Value \$25,000 to \$49,999	0.2%	0.3%	0.4%	
	2010 Home Value Under \$25,000	0.9%	0.6%	0.8%	
	2010 Median Home Value	\$444,608	\$524,243	\$446,422	
	2010 Median Rent	\$1,123	\$1,129	\$1,104	

FULL PROFILE

Lat/Lon: 45.5215/-122.6761

2000-2010 Census, 2018 Estimates with 2023 Projections

Calculated using Weighted Block Centroid from Block Groups



Lat/Lon: 45.5215/-122.6761						
US Bancorp Tower						
Portla	and, OR 97204	T mi radius	3 mi radius	5 mi radius		
	2018 Est. Labor Population Age 16 Years or Over	37,728	163,785	370,250		
ш	2018 Est. Civilian Employed	62.0%	69.9%	69.3%		
L N	2018 Est. Civilian Unemployed	3.6%	2.3%	2.4%		
<u> </u> ଜ	2018 Est. in Armed Forces	-		-		
LABOR FORCE	2018 Est. not in Labor Force	34.4%	27.8%	28.3%		
₽¶	2018 Labor Force Males	55.9%	50.8%	49.5%		
	2018 Labor Force Females	44.1%	49.2%	370,250 69.3% 2.4% - 28.3% 49.5% 50.5% 256,651 20.1% 35.9% 13.4% 20.2% 0.3%		
	2010 Occupation: Population Age 16 Years or Over	23,244	114,393	256,651		
	2010 Mgmt, Business, & Financial Operations	21.9%	21.1%	20.1%		
_	2010 Professional, Related	35.7%	38.1%	35.9%		
OCCUPATION	2010 Service	12.3%	13.3%	13.4%		
AT	2010 Sales, Office	22.8%	19.3%	20.2%		
ЦĽ	2010 Farming, Fishing, Forestry	0.4%	0.3%	0.3%		
2 C	2010 Construction, Extraction, Maintenance	2.0%	2.5%	3.4% 6.6%		
	2010 Production, Transport, Material Moving	4.8%	5.4%	6.6%		
	2010 White Collar Workers	80.4%	78.6%	76.2%		
	2010 Blue Collar Workers	19.6%	21.4%	23.8%		
z	2010 Drive to Work Alone	43.3%	51.3%	57.1%		
TRANSPORTATION TO WORK	2010 Drive to Work in Carpool	4.3%	5.8%	7.0%		
Ι Έλ	2010 Travel to Work by Public Transportation	15.6%	13.8%	12.4%		
l₽Ž	2010 Drive to Work on Motorcycle	-	0.2%	0.2%		
Ž	2010 Walk or Bicycle to Work	26.3%	18.5%	13.8%		
2	2010 Other Means	1.3%	0.8%	0.7%		
F	2010 Work at Home	9.1%	9.6%	76.2% 23.8% 57.1% 7.0% 12.4% 0.2% 13.8% 0.7% 8.8% 20.0% 45.7% 31.7% 7.1%		
ЛE	2010 Travel to Work in 14 Minutes or Less	27.4%	23.4%	20.0%		
travel time	2010 Travel to Work in 15 to 29 Minutes	38.6%	45.8%	45.7%		
ΈL	2010 Travel to Work in 30 to 59 Minutes	25.8%	28.5%	31.7%		
₹A\	2010 Travel to Work in 60 Minutes or More	6.6%	6.5%			
Ħ	2010 Average Travel Time to Work	20.9	22.1	23.4		
	2018 Est. Total Household Expenditure	\$1.45 B	\$6.98 B	\$14.5 B		
l W	2018 Est. Apparel	\$50.7 M	\$246 M	\$009 W		
12	2018 Est. Contributions, Gifts	\$105 M	\$541 M	\$1.10 B		
ļ ģ	2018 Est. Education, Reading	\$63.6 M	\$315 M	\$637 M		
μ μ	2018 Est. Entertainment	\$80.4 M	\$394 M	\$817 M		
	2018 Est. Food, Beverages, Tobacco	\$218 M	\$1.03 B	\$2.14 B		
L E E	2018 Est. Furnishings, Equipment	\$49.8 M	\$247 M	\$512 M		
CONSUMER EXPENDITURE	2018 Est. Health Care, Insurance	\$126 M	\$591 M	\$1.23 B		
NSI	2018 Est. Household Operations, Shelter, Utilities	\$453 M	\$2.17 B	\$4.48 B		
8	2018 Est. Miscellaneous Expenses	\$21.7 M	\$101 M	\$209 M		
	2018 Est. Personal Care	\$18.8 M	\$90.2 M	\$187 M		
	2018 Est. Transportation	\$260 M	\$1.26 B	\$2.64 B		



INITIAL AGENCY DISCLOSURE (OAR 863-015-215(4))

Consumers: This pamphlet describes the legal obligations of Oregon real estate licensees to consumers. Real estate brokers and principal real estate brokers are required to provide this information to you when they first contact you. A licensed real estate broker or principal broker need not provide the pamphlet to a party who has, or may be reasonably assumed to have, received a copy of the pamphlet from another broker.

This pamphlet is informational only. Neither the pamphlet nor its delivery to you may be interpreted as evidence of intent to create an agency relationship between you and a broker or a principal broker.

Real Estate Agency Relationships

An "agency" relationship is a voluntary legal relationship in which a licensed real estate broker or principal broker (the "agent") agrees to act on behalf of a buyer or a seller (the "client") in a real estate transaction. Oregon law provides for three types of agency relationships between real estate agents and their clients:

Seller's Agent -- Represents the seller only.

Buyer's Agent -- Represents the buyer only.

Disclosed Limited Agent -- Represents both the buyer and seller, or multiple buyers who want to purchase the same property. This can be done only with the written permission of all clients.

The actual agency relationships between the seller, buyer and their agents in a real estate transaction must be acknowledged at the time an offer to purchase is made. Please read this pamphlet carefully before entering into an agency relationship with a real estate agent.

Definition of "Confidential Information"

Generally, licensees must maintain confidential information about their clients. "Confidential information" is information communicated to a real estate licensee or the licensee's agent by the buyer or seller of one to four residential units regarding the real property transaction, including but not limited to price, terms, financial qualifications or motivation to buy or sell. "Confidential information" does not mean information that:

- The buyer instructs the licensee or the licensee's agent to disclose about the buyer to the seller, or the seller instructs the licensee or the licensee's agent to disclose about 1. the seller to the buyer: and
- The licensee or the licensee's agent knows or should know failure to disclose would constitute fraudulent representation. 2.

Duties and Responsibilities of a Seller's Agent

Under a written listing agreement to sell property, an agent represents only the seller unless the seller agrees in writing to allow the agent to also represent the buyer.

An agent who represents only the seller owes the following affirmative duties to the seller, the other parties and the other parties' agents involved in a real estate transaction:

- 1. To deal honestly and in good faith;
- To present all written offers, notices and other communications to and from the parties in a timely manner without regard to whether the property is subject to a contract for 2. sale or the buyer is already a party to a contract to purchase; and
- 3. To disclose material facts known by the agent and not apparent or readily ascertainable to a party.

A seller's agent owes the seller the following affirmative duties:

- To exercise reasonable care and diligence; 1.
- 2. To account in a timely manner for money and property received from or on behalf of the seller;
- 3. To be loyal to the seller by not taking action that is adverse or detrimental to the seller's interest in a transaction;
- To disclose in a timely manner to the seller any conflict of interest, existing or contemplated; 4.
- To advise the seller to seek expert advice on matters related to the transaction that are beyond the agent's expertise: 5 6.
 - To maintain confidential information from or about the seller except under subpoena or court order, even after termination of the agency relationship; and
- 7. Unless agreed otherwise in writing, to make a continuous, good faith effort to find a buyer for the property, except that a seller's agent is not required to seek additional offers to purchase the property while the property is subject to a contract for sale.

None of these affirmative duties of an agent may be waived, except (7). The affirmative duty listed in (7) can only be waived by written agreement between seller and agent.

Under Oregon law, a seller's agent may show properties owned by another seller to a prospective buyer and may list competing properties for sale without breaching any affirmative duty to the seller.

Unless agreed to in writing, an agent has no duty to investigate matters that are outside the scope of the agent's expertise, including but not limited to investigation of the condition of property, the legal status of the title or the seller's past conformance with law.

Duties and Responsibilities of a Buyer's Agent

An agent, other than the seller's agent, may agree to act as the buyer's agent only. The buyer's agent is not representing the seller, even if the buyer's agent is receiving compensation for services rendered, either in full or in part, from the seller or through the seller's agent.

An agent who represents only the buyer owes the following affirmative duties to the buyer, the other parties and the other parties' agents involved in a real estate transaction:

- To deal honestly and in good faith: 1.
- To present all written offers, notices and other communications to and from the parties in a timely manner without regard to whether the property is subject to a contract for 2. sale or the buyer is already a party to a contract to purchase; and
- 3. To disclose material facts known by the agent and not apparent or readily ascertainable to a party.

A buyer's agent owes the buyer the following affirmative duties:

- To exercise reasonable care and diligence;
 - To account in a timely manner for money and property received from or on behalf of the buyer; 2.
 - To be loyal to the buyer by not taking action that is adverse or detrimental to the buyer's interest in a transaction; 3.
 - 4 To disclose in a timely manner to the buyer any conflict of interest, existing or contemplated:
 - To advise the buyer to seek expert advice on matters related to the transaction that are beyond the agent's expertise; 5.
 - To maintain confidential information from or about the buyer except under subpoena or court order, even after termination of the agency relationship; and 6.
 - Unless agreed otherwise in writing, to make a continuous, good faith effort to find property for the buyer, except that a buyer's agent is not required to seek additional 7. properties for the buyer while the buyer is subject to a contract for purchase.

None of these affirmative duties of an agent may be waived, except (7). The affirmative duty listed in (7) can only be waived by written agreement between buyer and agent.

Under Oregon law, a buyer's agent may show properties in which the buyer is interested to other prospective buyers without breaching an affirmative duty to the buyer.

Unless agreed to in writing, an agent has no duty to investigate matters that are outside the scope of the agent's expertise, including but not limited to investigation of the condition of property, the legal status of the title or the seller's past conformance with law.



Duties and Responsibilities of an Agent Who Represents More than One Client in a Transaction

One agent may represent both the seller and the buyer in the same transaction, or multiple buyers who want to purchase the same property, only under a written "Disclosed Limited Agency Agreement" signed by the seller and buyer(s).

Disclosed Limited Agents have the following duties to their clients:

c.

- To the seller, the duties listed above for a seller's agent; a.
- b. To the buyer, the duties listed above for a buyer's agent; and
 - To both buyer and seller, except with express written permission of the respective person, the duty not to disclose to the other person:
- i. That the seller will accept a price lower or terms less favorable than the listing price or terms;
 ii. That the buyer will pay a price greater or terms more favorable than the offering price or terms; or
 - Confidential information as defined above. iii.

Unless agreed to in writing, an agent has no duty to investigate matters that are outside the scope of the agent's expertise.

When different agents associated with the same principal broker (a real estate licensee who supervises other agents) establish agency relationships with different parties to the same transaction, only the principal broker will act as a Disclosed Limited Agent for both the buyer and seller. The other agents continue to represent only the party with whom the agents have already established an agency relationship unless all parties agree otherwise in writing. The principal real estate broker and the real estate licensees representing either seller or buyer shall owe the following duties to the seller and buyer:

- To disclose a conflict of interest in writing to all parties; 1
- 2. To take no action that is adverse or detrimental to either party's interest in the transaction; and
- 3. To obey the lawful instructions of both parties.

No matter whom they represent, an agent must disclose information the agent knows or should know that failure to disclose would constitute fraudulent misrepresentation.

You are encouraged to discuss the above information with the licensee delivering this pamphlet to you. If you intend for that licensee, or any other Oregon real estate licensee, to represent you as a Seller's Agent, Buyer's Agent, or Disclosed Limited Agent, you should have a specific discussion with the agent about the nature and scope of the agency relationship. Whether you are a buyer or seller, you cannot make a licensee your agent without the licensee's knowledge and consent, and an agent cannot make you a client without your knowledge and consent.